

A summary of our Distribution Annual Planning Report 2020 for our customers, communities and other stakeholders



#### **Purpose**

Energex's Distribution Annual Planning Report (DAPR) explains how we are continuing to safely and efficiently manage the electricity distribution network in South East Queensland.

This summary outlines the content in our planning report with links to specific chapters you can refer to for more information.

The full report details the network's performance in 2019-20 and our plans for 2020-21 to 2024-25.

It provides insights into the key challenges we face and our responses to them, highlighting the areas where we are seeking to work closely with our customers, the community and different industry partners. It provides information to assist interested parties to:

- understand how the electricity network works
- provide input to the future development of the network
- identify locations that would benefit from significant electricity supply capability or

demand side management and non-network initiatives

 identify locations where major industrial loads would be best located.

This information is also supported by <u>our online</u> interactive <u>map</u> of the electricity network and information provided in our <u>Demand</u> Management Plan and <u>Demand Side Engagement Strategy.</u>

2

#### **Contents**

Purpose

Message from our Executive	3
Our network	4
Our service area	4
What is shaping our plans?	5
Our engagement program	5
Safety first – a no compromise approach	6
Making electricity more affordable	7
The growth in solar energy	8
The changing use of the network	9
Looking at trends in electricity use	10
Electric Vehicles	10
How is the network performing? Where are we focusing?	11
Last summer the network supplied record demand	11
Did you know	12
Network reliability improved	13
Managing an ageing network	14
Using technology to deliver smarter solutions	15
Major projects 2019-20	16
Finding the best solutions together	17
Sustainability – the future is in an intelligent grid	17
Improving our connection process	17
Demand management and other non-network solutions	18
We are open to exploring the alternatives	19
Our online interactive network map	20
Our belief	21





## Message from our Executive

I am pleased to share this summary of Energex's Distribution Annual Planning Report for 2020.

Each year we publish our plans to build on the dialogue we have with our many different stakeholders. They cover the key factors shaping our plans, the current and forecasted electricity demand, the state of our networks and service performance trends, as well as our investment intentions for the coming years.

Many of our customers are telling us their primary concern is affordability and that we shouldn't spend any more than is necessary on maintaining, operating and upgrading our network. Through the many customer advocate groups we engage with, we know this means we must work more closely together with all of our stakeholders to balance affordability with other critical customer and community outcomes that need to be achieved.

Engagement has become even more important with the advent of COVID-19 restrictions and subsequent downturn in the economy. This has brought 'energy inclusion and vulnerability' and 'economic development and jobs' to the foreground.

At all times these issues must be balanced while continuing to ensure the safety of the communities we serve across South East Queensland, including our employees, by managing the risks associated with the electricity network.

### **Enabling greater choice and control**

Across the 1,500,000 homes and businesses connected to the Energex network, many are taking greater control over their electricity solutions by investing in solar and other emerging technologies. Our challenge in managing the network is to leverage this growing level of customer-led investment to improve and complement our own efficient investment.

In response to this, we have developed Future Grid plans anticipating an energy environment characterised by rapid technological change, as well as ongoing high penetrations of renewable energy resources.

These factors are shaping our plans as we work to ensure the efficient investment in, and operational use of, the South East's electricity networks for the long-term interests of our customers and the broader community.

#### Thanks. You're part of a bright future

I would like to thank all of the customers and other stakeholders who have engaged with us on our plans over the past year, and participated in our programs, especially the industry partners who are central to our demand management program and enabling network connections.

I look forward to continuing to work together as we evolve our investment and operational programs to best deliver a bright future for Queensland.

Peter Price Executive General Manager Engineering

#### **Our network**



246 zone substations

51,289

distribution transformers

## **Our Service Area**

695,587

power poles

ᅻᅷᅷᅷᅷᅷᅷᅷ ᅷᅷᅷᅷᅷᅷᅷ

\*\*\* \*\*\*\* \*\*\*\*

35,000km

**Overhead powerlines** 



20,150km

underground power cable

1,525,350

connected customers





## What is shaping our plans?

To ensure we're meeting the needs of our customers and communities we invest in listening to their expectations, concerns and ideas.

We continue to hear that safety should never be compromised and that electricity affordability remains the core overriding concern for many. At the same time, in addition to keeping the lights on, it is clear our customers want greater choice and control around their energy solutions, with a strong interest in renewables and other energy-related technologies.

These insights are shaping our plans.

### Our engagement program

To ensure we're meeting the unique and diverse needs of our communities and customers, in a period where our industry is undergoing rapid transformation, a coordinated, performance measured, multi-channel community and customer engagement program is required.

Most recently we have refreshed our understanding and prioritisation of the economic, social and environmental and governance topics that matter most to our different stakeholders – building on our extensive engagement undertaken previously and ongoing in 2019-20 around the network businesses' investment plans and our Regulatory Determination for 2020-25, and our network tariff reform program.

As part of our planning process for our Regulatory Determination, we responded to our community and customer insights with a set of commitments for 2020 and beyond.

Our Customer Commitments:

- Affordability we continue to seek ways to make electricity more affordable
- Security of supply we're here to keep the lights on -providing the peace of mind of a safe, reliable electricity supply
- Sustainability we support you in the selection of your energy solutions.
- Prioritisation we continue to prioritize our investment plans, including the strategies and specific investments reflected in this report.

For more on our engagement program go to: Chapter 3 Community and Customer Engagement





## Making electricity more affordable

Our customers have told us that affordability is their primary concern – for both cost of living and business competitiveness. Affordability is more than part of our purpose statement, it is a fundamental consideration in how we manage our network.

As a result, we can report that all residential consumers are now saving on average about \$73 per year on their power bill, and small business customers about \$82, through the network component of the bill.

Our forward investment program, in the current regulatory period, remains focused on minimising costs to customers, while still ensuring that we meet the outcomes that our customers expect.

Our asset management strategies aim to balance our customers' need for a safe, secure and reliable electricity supply, as well as their desire for this service to be provided at minimal cost.

A key part of this process is to optimise the economic benefits of network improvement, while always considering the potential for non-network solutions, such as demand management.









## The growth in solar energy

Energex has one of the highest levels of residential rooftop solar energy systems per household of any electricity network in the world. Forty per cent of detached homes in South East Queensland have chosen to have a solar energy system installed. The average inverter capacity is 3.8kVA.

This desire for greater control through the connection of solar energy continues to grow. During 2019-20, the solar PV technology was being connected to our South East's network at a rate of approximately 4,100 per month compared to 2,900 systems in 2018-19.

At the end of June 2020, there were over 440,000 systems connected to the distribution network, with a total generation capacity of 2,078MVA. We have also supported the connection of large-scale renewable energy projects to the network.

For further information please refer to:

- Chapter 4 Strategic Forecasting
- Chapter 10 Power Quality or
- Chapter 11 Emerging Network Challenges and Opportunities



4,100

new solar energy connections per month



440,383

small-scale solar energy systems connected to the network



2,078MVA

solar generation capacity on the network



40%

of all South East residential detached houses have a solar PV system connected

## The changing use of the network

The increase in the distributed solar energy resources is changing the way the network is used with two-way energy flows and new daily load profiles emerging across the network.

In some areas this has been quite significant with the 'hollowing out' of demand at the substation level during daylight hours and a reduction in traditional afternoon electricity peak demands, as represented in the demand profile graph below.

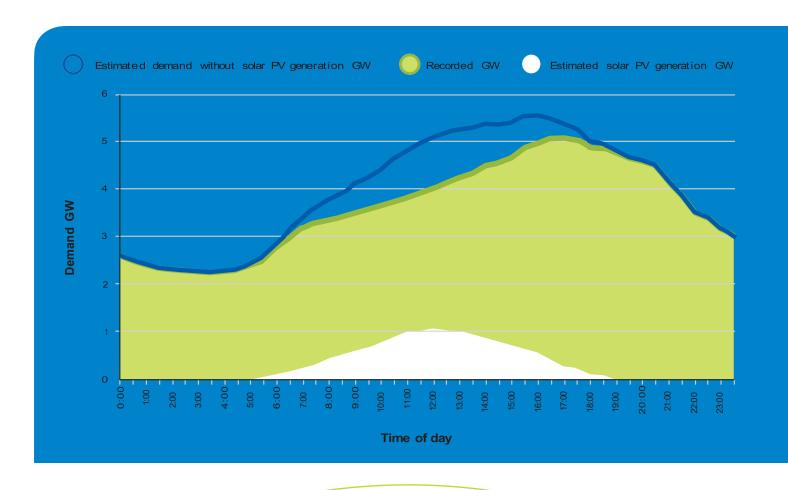
While this occurs, significant twoway flows of electricity along local 'poles and wires' are experienced in residential areas as homes and businesses share their energy output to meet the community's energy needs, which continues to peak as 'school gets out' and 'mealtime' begins.

Also shown in the demand profile graph below, is how generated solar PV energy helps address the network peak in early afternoons. As the sun and solar generation fades later in the day, however, a 'de facto' peak presents itself (albeit lower than what it would have been earlier without the benefit of solar).

It is important to understand that this effect can be very different on a day-to-day basis with demand on the network returning, often dramatically, when cloud cover reduces the local solar energy output. Where there are high levels of solar, quality of supply or voltage issues also need to be addressed. These challenges are also shaping our network plans.

For further information please refer to:

- Chapter 4 Strategic Forecasting
- Chapter 10 Power Quality or
- Chapter 11 Emerging Network Challenges and Opportunities





# at trends in electricity use

We expect the growth in electricity supply that is delivered throughout the South East's electricity network will remain relatively stable over the coming years, with a growth rate of 0.6% per annum due to increases in customer numbers.

This expectation is based on the economic outlook, scenario modelling that anticipates ongoing growth in the take up of solar energy systems and an ongoing shift to more energy efficient appliances.

In the medium-to-longterm however, the trend in energy usage from the network will depend on the uptake of other emerging technologies – like battery storage, electric vehicle and the next generation of home and commercial energy management systems.

#### **Electric Vehicles**

The growth of Electric Vehicles (EVs) in Queensland as a new class of electrical load presents both challenges and opportunities. Our aim is to ensure we're enabling the charging of Plug-in Hybrid Electric Vehicles (PHEVs) and Battery Electric Vehicles (BEVs) or EVs by our customers, while leveraging them to enhance network utilisation (avoiding peaks in demand by charging at times when there is extra capacity available on the network) and place downward pressure on electricity prices.

Currently, EV uptake in Australia is among the lowest between developed countries. On 30 June 2020, EVs accounted for only 0.12% of all registered cars in Queensland, and 1.0% of cars sales over the previous 12 months. The uptake rate of EVs has recently risen dramatically, and will rise further in 2021 due to a number of new models being released, the increased availability of public EV fast and ultra-fast charging stations and growing consumer appetite.

The rapid development, and resulting lower costs, of lithium-ion and other battery technologies will also make EVs increasingly attractive to more customers. Accordingly, Energex is collaborating with relevant stakeholders to create access to optimal private and public charging solutions based on the affordability and convenience priorities of EV owners.

EVs are at the heart of our 'Electric Life' strategy. We are implementing EV specific activities around buyer education and research, engaging with the EV industry, connecting EV charging stations and monitoring the impacts of this new technology on the network.

All of these efforts encourage a safer, more efficient and environmentally cleaner transport option for Queensland.

For more on the emerging challenges go to: <u>Chapter 11</u> <u>Emerging Network Challenges and Opportunities</u>

# How is the network performing? Where are we focusing?

We're always at the ready for whatever Queensland's challenging summer season delivers. We're continually maintaining and if needed renewing our network to ensure the safety, security and reliability of supply.

And we're focusing on using technology to do things smarter, more safely and efficiently while delivering great customer experiences.

## Last summer the network supplied near record demand

South East Queensland experienced hot weather conditions throughout the 2019-20 summer months. This resulted in a maximum system-wide peak for electricity in demand of 5,069MW on Monday 3 February 2020 at 5pm. This was only 0.3% lower than the previous record in demand peak.

The network's maximum demand has been 4,906MW on average over the last five summers with an average growth of 1.9% per annum. While growth in peak demand

is relatively flat from a wholeof-network perspective, there remains pockets across the network that are seeing new developments come on-line or experiencing other increases in demand.

Our plans focus on reinforcing constrained sections of the network as well as using demand management to maintain a secure, reliable electricity supply.

For more on our network forecast go to: <u>Chapter 4</u> <u>Strategic Forecasting</u>





## Did you know



We supply power to over
70 hospitals and 600 schools



In February 2020, for the second time, peak demand exceeded 5GW

The second highest electricity peak in Australia



**500 new residential customers** to our network



Our network, stretched out, would exceed the perimeter of the Earth

### **Network reliability improved**

The overall frequency and duration of supply interruptions across Energex's network improved compared to the previous year.

The network's performance for 2019-20 compared favourably to the six Minimum Service Standards (MSS) targets related to duration (System Average Interruption Duration Index, SAIDI) and frequency (System Average Interruption Frequency Index, SAIFI) of power outages. These standards are set as part of Energex's Distribution Authority.

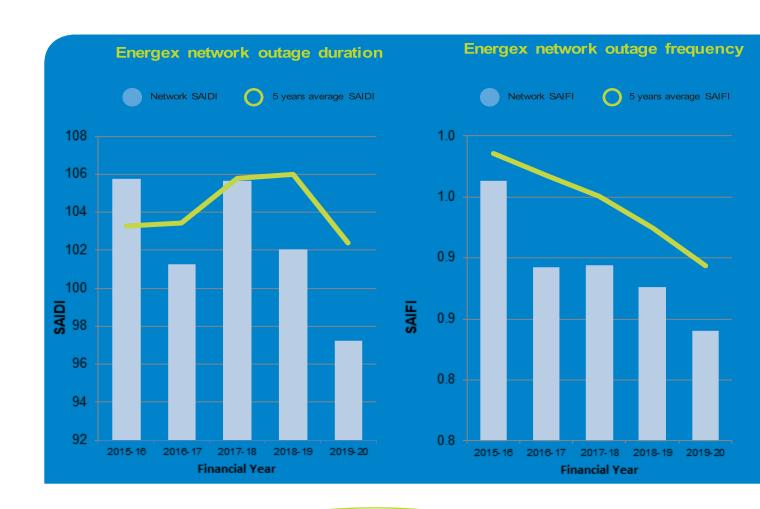
Our response capability is constantly tested by major

weather events with each incident unique in terms of scale and impact. Last year, the network was exposed to five severe storms affecting 115,440 customers. The network was also affected by several bushfires, the most notable of which was at Tewantin.

Comprehensive post event reviews are conducted to identify further opportunities to enhance our plans, processes, technology, resourcing and overall response capability. These assessments are critical to reducing the negative impact of large-scale disasters in Queensland and ultimately meet our communities' expectations. Our commitment is to maintain

the improvements in reliability achieved over recent years and to continue to improve the customer experience for those being impacted by outages. Our investment and planning criteria look at the reliability benefits for the customer and our need to meet the MSS as well as Safety Net requirements. The graphs below show the five year trend in outage duration and frequency.

For more on our network's performance go to: <u>Chapter 9</u>
<u>Network Reliability</u>



#### Managing an ageing network

To maintain the safety and reliability of the network we need to continually refurbish and replace ageing assets. This investment is targeted to deliver sustainable value for our customers.

The age profile of some parts of the electricity network across South East Queensland is a significant issue requiring regular inspections and condition monitoring to ensure the safety, security and reliability of supply.

Energex employs condition and risk-based asset inspection, maintenance, refurbishment and replacement strategies in line with its asset management policies and strategies. End-of-economic-life replacement and life-extension refurbishment decisions are informed by risk assessments considering safety, history, performance, cost and other business delivery factors.

Our assets are inspected at scheduled intervals to detect physical indications of degradation that lead to impending failures. Typical examples of inspection and condition monitoring activities include:

- analysis of power transformer oil to monitor for issues
- inspection of customer service lines for safety concerns
- assessing the timber power poles and cross-arms for signs of decay
- electrical testing of circuit breakers for performance.


As part of the program of preventative works, we also invest in major vegetation management projects and address other network issues.



Over the coming years the most significant investment in the renewal of Energex's infrastructure is planned for our overhead distribution network. Here the network's exposure to storms has significant community safety implications. In addition, we are also addressing newly identified powerline clearance issues (showcased below), as well as a range of other issues.

For more on our maintenance approach go to: <u>Chapter 8</u>
Asset Life-Cycle Management





## Using technology to deliver smarter solutions

Energex is building its capability with an ongoing investment into technologies that deliver smarter solutions, improved risk outcomes and efficiency. These efforts include utilising LiDAR data from the aerial asset and vegetation monitoring management technology. This aircraft-based laser and imaging capture system provides spatial mapping of the entire overhead line network. The data captured is processed to enable identification and measurement of the network and surrounding objects, such as

buildings, terrain and vegetation. This system creates a virtual version of the real world to allow the fast and accurate inspection and assessment of the physical network and the surrounding environment, particularly vegetation (see above). The integration of this information into our decision framework and works planning processes is increasingly delivering productivity and efficiency improvements for vegetation management and other network analytics such as clearance to ground, clearance

to structure, pole movement and leaning poles analysis. Other innovative identification systems are also being developed.

For more on our maintenance approach go to: <u>Chapter 8 Asset Life-Cycle Management</u>



## **Major projects 2019-20**

During the year, we commissioned the following major projects:

## **Hemmant Substation**

Replacement of transformer and switchgear

## **Toolara Forest Substation**

Replacement of transformers

## **Queensport to Bulimba**

33kV single circuit feeder



## Finding the best solutions together

To move to a more sustainable energy system we know our network needs to enable customer choice in electricity supply. This requires an intelligent grid and a focus on making it easier to connect to the network.

## Sustainability – the future is in an intelligent grid

We continue to transform our networks into an intelligent grid so that our customers can leverage the many benefits of digital transformation, distributed energy resources such as including solar, and other emerging technologies, like battery storage, electric vehicle and the next generation of home and commercial energy management systems. We see this as fundamental to our role in the future. This has been supported by recent customer engagements and the strong opinions across the community for renewable energy.

More importantly, we see ourselves collaborating increasingly with our customers and market proponents to help leverage the benefits of this new technology across our network and to help deliver overall improved outcomes for customers.

For more information go to: <u>Chapter</u>
11 Emerging Network Challenges
and Opportunities

# Improving our connection process

During 2019-20, we continued to align the connection process more generally for Energex and Ergon Energy to deliver consistent customer experiences and increased efficiencies.

This has included a major system investment and administration reviews focused upon improvements to the customer experience which will enable customer and industry partners access to information and improve the network connections process.

We are also working with stakeholders to evolve regulations around connection requirements to enable innovation for new electricity supply solutions that deliver balanced outcomes.

For more information go to: Chapter 11 Emerging Network Challenges and Opportunities



## Demand management and other non-network solutions

Our Demand Management program forms part of an integrated approach that also includes our forecasting, planning, intelligent grid and tariff strategies to help lower electricity charges for our customers. When it is efficient to do so, the implementation of nonnetwork solutions will replace or complement the need for network investment.

This involves working with end use customers and our industry partners to reduce demand to maintain

system reliability in the short term and over the longer term, improve and complement efficient investment in the network. The implementation of a non-network alternative is commonly referred to as demand management. Through our Demand Management Plan customers are incentivised to reduce demand.

For more on Demand Management go to: <u>Chapter 7 Demand</u> Management Activities





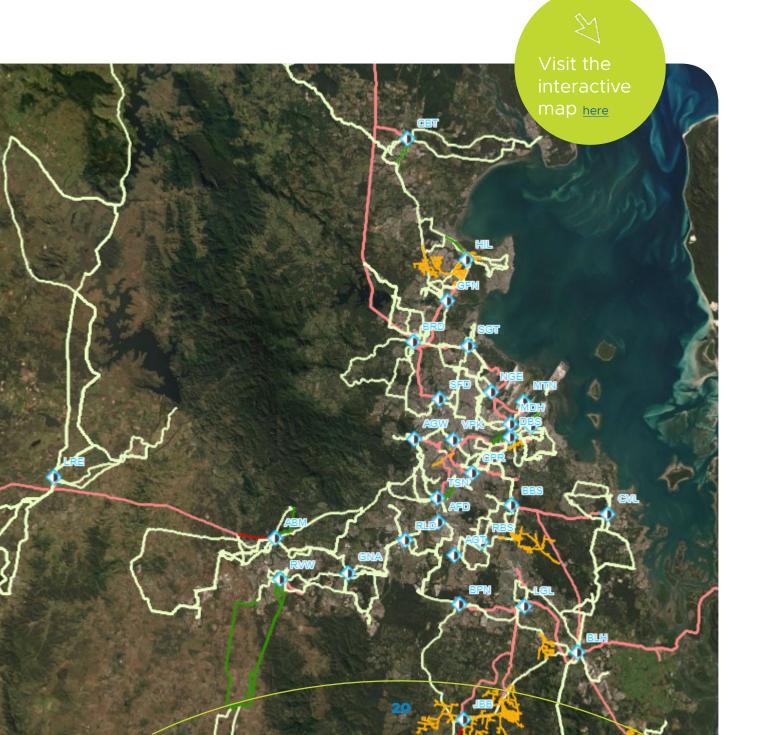
## Our online interactive network map

Energex's Emerging Network Limitations Map shows the distribution network and the areas forecast to have emerging network limitations.

This tool enables interested parties to understand how the electricity supply system supports customer and participant needs as well as provide input into future development plans. They also show stakeholders where significant electricity supply capability or demand side and non-network initiatives could assist, or where

major industrial loads would be best located. Energex's DAPR and Interactive Network Limitations Map are prepared and made available solely for information purposes, to support effective engagement around our network planning processes. Importantly, they do not show how the network is operated electrically.

All information should be independently investigated, reviewed, analysed and verified, and must not be relied upon in connection with any investment proposal or decision.



### **Our belief**

We believe our customers are part of the solution to the challenges we face together, and trust that the DAPR provides our stakeholders with the opportunity to review our plans and engage with us on our path forward. It is only through collaboration that we will be able to properly target our future investments and be able to work together to deliver the best outcome for South East Queensland.



